SUBMITTAL **Duct Humidity Transducer** PRODUCT SELECTION INFORMATION:

Part Number:

MODEL	Product Description			
RH200	Duct Humidity Transducer			

CODE	Enclosure
M E	ABS enclosure, standard Metal utility box Round ABS, w/gasketed cover Aluminum weatherproof box

CODE	Accuracy
02 03 05	2% 3% 5%

Optional Temperature Sensor

	L	PT100-100 Ω Plat. IEC 751, 385 Alpha, thin film			
	C	PT1000-1000 Ω Platinum, IEC 751, 385 Alpha, thin film			
	F	1801 Ω, NTC Thermistor, ±0.2 C			
1	E	3000 Ω, NTC Thermistor, ±0.2 C			
1	Н	100,000 Ω , NTC Thermistor, ± 0.2 C			
1	D	10,000 Ω, Type 3, NTC Thermistor, ±0.2 C			
1	J	10,000 Ω, Type 2, NTC Thermistor, ±0.2 C			
1	K	20,000 Ω , NTC Thermistor, ±0.2 C			
	M	1000 Ω Nickel			
1	В	10,000 Ω, Type 3, NTCThermistor, ±0.2 C c/w 11K shunt resistor			
1	G	2,252K Ω, NTC Thermistor, ±0.2 C			
		CODE	Options		
	1 1				

			CODE	Options
			AC	LCD display (ABS Enclosure only)
ļ	,	, ↓	—	

Greystone Energy Systems, Inc. reserves the right to make design modifications without prior notice.

EXAMPLE: Duct humidity, ABS Enclosure, 2% c/w 20 K Thermistor

RH200

LCD Specifications: Display Units % RH (Factory set) Display Range 0 – 99.9% Display Resolution 0.5% for display of 00.0 to 99.9 Display Update Rate 3 times per second 24 mm W x 11 mm H (0.95" x 0.45") three digit Display Size

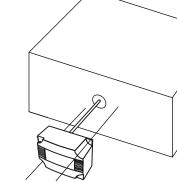
The RH200 series uses a highly accurate and reliable Thermoset Polymer based capacitance humidity sensor and state-of-the-art digital linearization and temperature compensated circuitry to monitor humidity levels. The sensor is encapsulated in a 9" (228.60 mm) long by 0.5" (12.7 mm) diameter 304 S/S probe. An 60 micron HDPE filter protects the sensor for contaminants. A variety of enclosures are available. Additional options such as integrated temperature sensor and LCD display are available.

Sensor Type	Thermoset Polymer based capacitive		
Sensor Type	, ,		
Range	0 to 100% RH		
Accuracy	±2, 3, or 5 % (5 to 95% RH)		
Response	15 Seconds typical		
Stability	±1% RH typical @ 50% RH in 5 years		
Operating Temperature	-40 to 70 °C (-40 to 158 °F)		
Power Supply	18 to 30 Vdc, 15 to 26 Vac		
Output Signal	Jumper-selectable 4-20 mA current loop 0-1, 0-5, or 0-10 Vdc		
Consumption	22 mA maximum		
Enclosure	Standard - ABS - UL94-V - NEMA 1 (IP10) Round (E) - ABS - NEMA 4X (IP56) Metal (M) - Galvanized Steel - NEMA 1 (IP10) Weatherproof (W) - Cast Aluminum - NEMA 3R (IP14)		
Probe	304 series stainless steel w/ 60 micron HDPE filter		
Optional Temperature Sensor	Various RTD's and thermistors available as 2 wire resistance outputs (See ordering chart)		
Wiring Connections	Screw terminal block (14 to 22 AWG)		

Installation:

The duct type probes are installed through a hole in the side of the duct to monitor a single point humidity within the duct. Install the probe in a straight section of duct at a suitable distance downstream from any heating, cooling or humidification devices.

Each enclosure style provides mounting tabs on the outside of the enclosure for ease of installation.









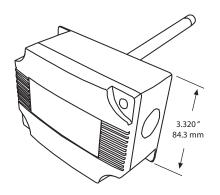


Greystone Energy Systems, Inc. 150 English Drive, Moncton, NB Canada E1E 4G7

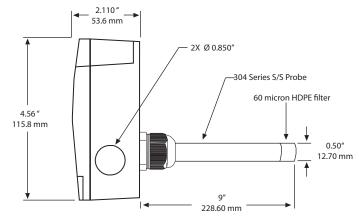
(506) 853-3057 Fax: (506) 853-6014 North America: 1-800-561-5611 e-mail: mail@greystoneenergy.com www.greystoneenergy.com

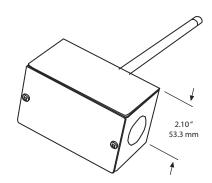
Dimensions:



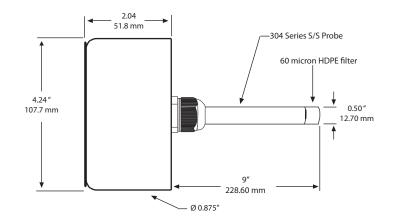


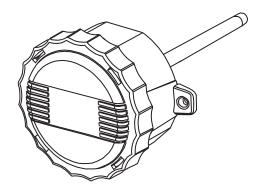
ABS Enclosure



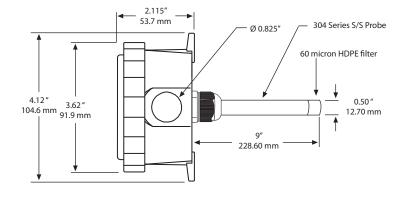


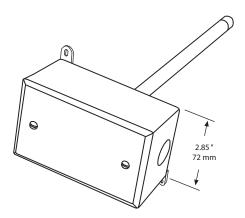
Metal Enclosure (M)





Round ABS Enclosure (E)





Weatherproof Enclosure (W)

